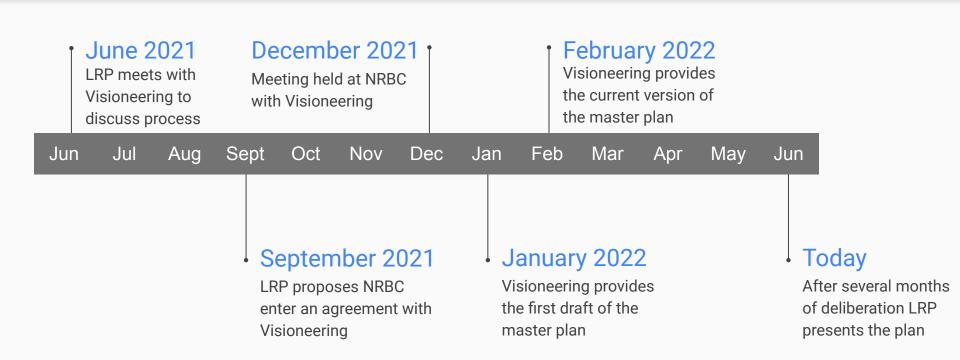


## Timeline



# What We Aren't Asking Today







#### Phasing

Timeline and phasing are important parts of the construction process, but can be discussed later

#### **Budget**

Money will ultimately drive much of our decision making, but the numbers presented today are not final or set in stone

#### Details

Details such as paint color, finishes, exact layouts are all subject to change once planning on individual projects start



Do you want this plan to guide our next steps?

# Points of Emphasis

# Unified Entrance A clear entrance is helpful for guests and creates a common gathering point Accessibility An accessible space allows us to serve people of all ages and abilities well Unified Kid's Space A single area with elementary and preschool together is easier on volunteers and parents









FIRST FLOOR

**SECOND FLOOR** 



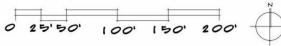


**GROUND FLOOR** 



FIRST FLOOR

**SECOND FLOOR** 





# Master site plan

- 1. Improved Parking Layout 2. Community Court
- 3. Community Room/Cafe 4. 750 Seat Worship Venue
- 5. Connection Lobby
- 6. Children's Ministry
- 7. Recreation Field
- 8. Park Pavilion
- 9. Stormwater Ponds
- 10. Monument Sign





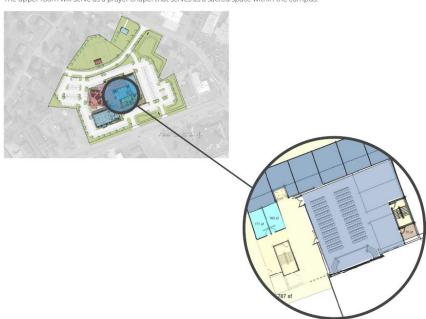






## **Upper Room**

The upper room will serve as a prayer chapel that serves as a sacred space within the campus.





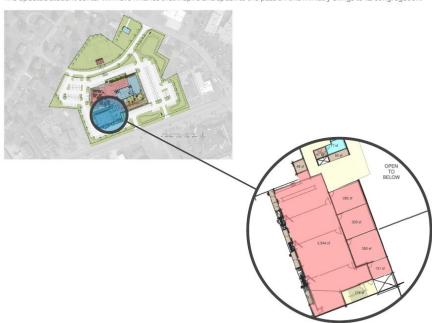




Photos by others. Top Left: Centerpoint Church, Murrieta, CA - Visioneering Studios

### **Student Center**

The updated student center will have finishes that inspire and speak to the passion this ministry brings to its congregation.









Photos by others.

## **Education / School**

The future addition will allow for education and meeting spaces which can be used as a school during the week.



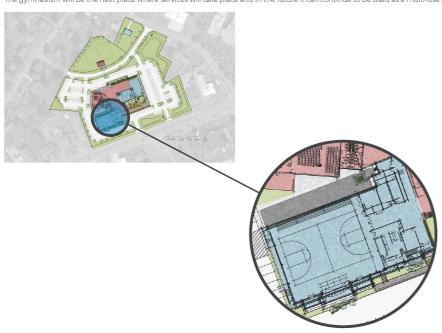




Photos by others.

# **Gymnasium / Multi-Purpose**

The gymnasium will be the next place where services will take place and in the future it can continue to be used as a multi-use center.

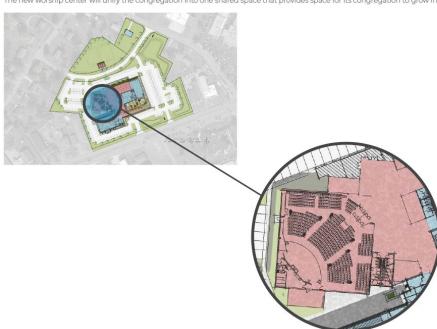




Photos by others.

## **Worship Center**

The new worship center will unify the congregation into one shared space that provides space for its congregation to grow into.





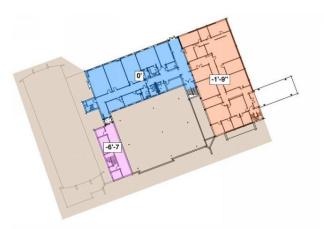






Photos by others. Top Left: Evangel Church, Bismarck, ND - Visioneering Studios Bottom Right: Crosswinds Church, Livermore, CA - Visioneering Studios





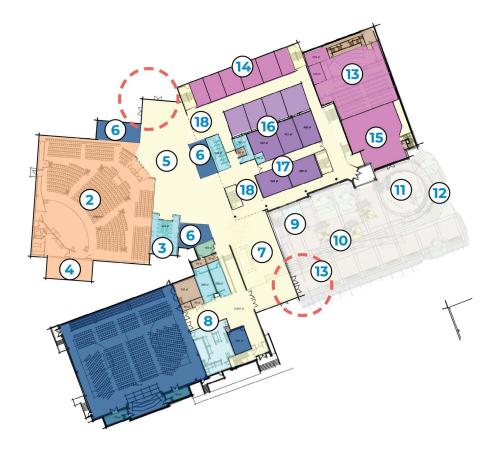
**GROUND FLOOR** 



FIRST FLOOR

SECOND FLOOR



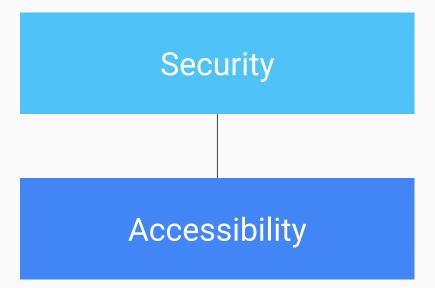


Main Level Plan



Main Level Plan

# Recap

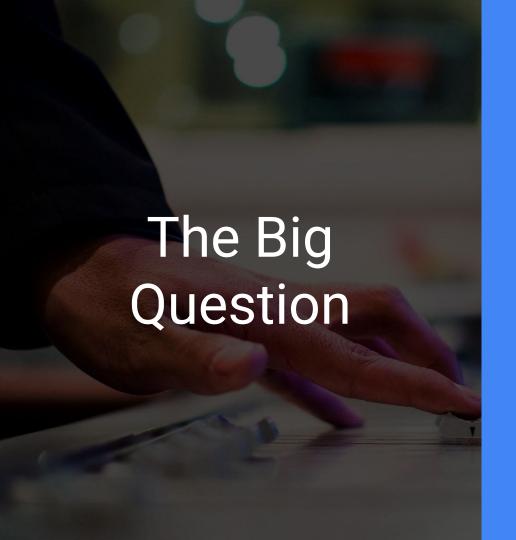


### Security



#### Accessibility





Do you want this plan to guide our next steps?

#### **Lower Level**

1. Office / Meeting Space

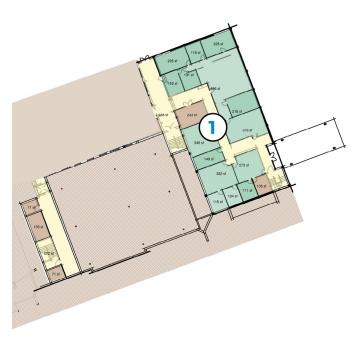
#### Main Level

2 Worship center +/- 750 seats

- 3. Toilets
- 4. Back of House
- 5. Lobby
- 6. Meeting Rooms 7. Cafe/Seating
- 8. Expanded Corridor
- 9. Reflecting Pool/Baptismal
- 10. Plaza
- 11. Playground
- 12. Ramp Access
- 13. K-5th Grade Worship
- 14. K-5th Group Classrooms
- 15. Flex / Indoor Play
- 16. Preschool
- 17. Nursery
- 18. Check-In

#### **Upper Level**

- 19. Education Space/Classrooms
- 20. Upper Room
- 21. Student Center



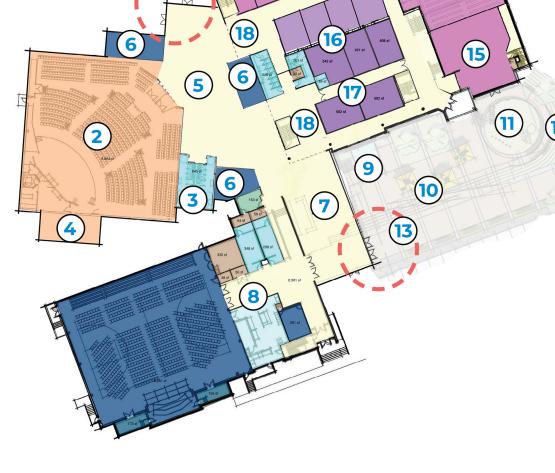
**Lower Level Plan** 

#### LEGEND

- CIRCULATION CORRIDORS WORSHIP - BACK OF HOUSE
- CHILDREN NURSERY/ PRE-SCHOOL

Main Level Plan

- CHILDREN ELEMENTARY
- STUDENTS / YOUTH
- CLASSROOM / MULTI-USE
- RESTROOMS / CUSTODIAL / KITCHEN
- ADMIN OFFICES STORAGE
- SERVICE (MEP/ELECTRIC/ETC)



**Upper Level Plan** 

## **MASTER PLAN**

